Introduction:

In many developing countries people live in regions away from the main transport infrastructure. This means transport services are expensive Many villages in the South are not part of road networks and the lack of transport is a constraint on income generating activities such as taking produce to markets and acquiring equipment and materials needed for a small enterprise.

The approach of Practical Action is to promote a view of transport systems that addresses problems of access and mobility for rural people.

Strengthen capacity of communities to control & manage transport facilities



Figure 1: Piyasena uses his cycle trailer as a mobile mini store and kitchen. Hambamtota District, Sri Lanka. © Zul/Practical Action

Practical Action has worked on a range of transport technologies that address different transport needs, such as Ox carts, extended load carrying bicycles, aerial runways, bicycle taxis, bicycle ambulances, wheelbarrows, low cost wheel making, animal harnesses, low cost road construction and bicycle trailers.

Cycle trailers are used for transporting goods, fuel, water and harvests where other means are too expensive Trailers allow people can now carry three times as much as with a bicycle, which allows people to carry around 200 kilograms (450 lbs.)

The range of use is quite wide including ambulances, mobile shops, and even a mobile library in one instance in Sri Lanka, shown in figure 2.

Bicycle trailers Bicycle trailers were developed within Practical Action South Asia (Sri Lanka) then adopted by Practical Action East Africa (Kenya) and now in Nepal and Zimbabwe.

To make sure that the cycle trailer are affordable, Practical Action works with local partner organizations who operate credit schemes at low interest rates.



Figure 2: A cycle trailer used as a mobile library for school children in Sri Lanka © Zul/Practical Action

How to make a bicycle trailer:

The cycle trailers are made in small village workshops from iron tubing, which is cut, bent, welded and drilled to make the frame and wheels.

Modifications are also carried out to the trailers in these workshops at the request of the buyers.

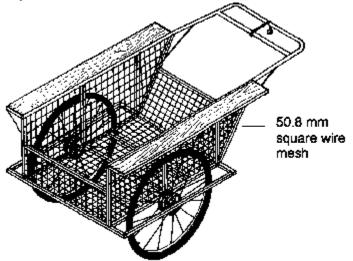


Figure 3 shows one of the designs produced by Practical Action

The frame needs to be strong and rigid but as light as possible.

Thin wall tube gives the best design but is not always available or affordable and some skill is needed to weld the thin material.

Details of the Frame Construction

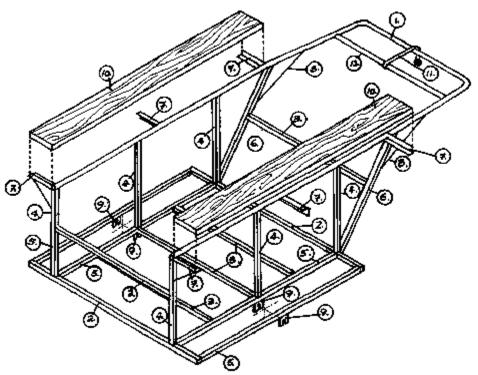


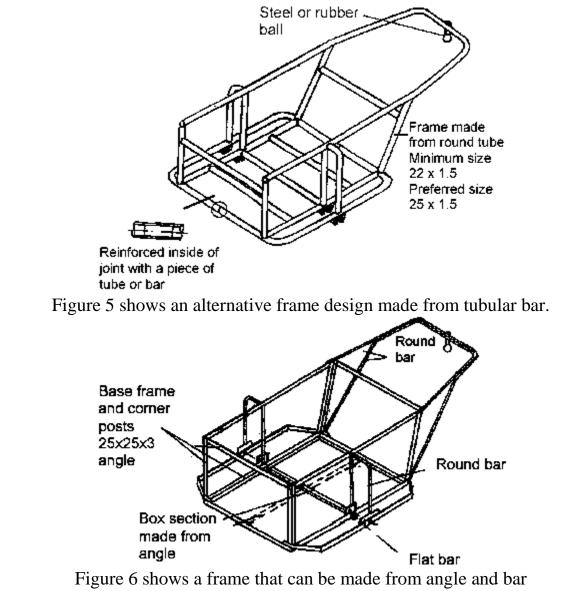
Figure 4: The frame construction is made up from welded steel tube

The component parts to the frame design are listed in table 1 Table 1:

Part No	Description	Qty	Material	Semi Finished Dimensions
1	Round Tube	1	Mild Steel	© 19.05 x 2713
2	Square Tube	2	Mild Steel	□19.05 x 914
3	Square Tube	5	Mild Steel	□19.05 x 623
4	Square Tube	6	Mild Steel	□19.05 x 382
5	Square Tube	4	Mild Steel	□19.05 x 877
6	Square Tube	2	Mild Steel	□19.05 x 445
7	'∟' Angle	6	Mild Steel	∟19.05 x 19.05 x 125
8	Rod	2	Mild Steel	•09 x 240
9	Wheel Mounting	4	Mild Steel	= 50.8 x 50.8 x 6.35
10	Plank	2	Wood	873 x 126 x 15
11	Hitch (Male)	1	Mild Steel	•
12	Round Tube	1	Mild Steel	○ 19.05 x 560

Parts list for the bicycle trailer frame.

Alternative frame constructions can be used depending on materials and the production equipment available.



Hitch:

Although hitching the trailer at the level of the rear axle has the least effect on the stability of the bicycle, hitching above the rear wheel. (to the carrier or to the frame below the seat) is simpler and more compatible with duel use of the trailer as a handcart.

This method has been widely tested on earth roads and tracks in various countries and has caused no problems for the trailer users.

Various hitch mechanisms may be used, the requirement being that they are strong and durable and do not constrain relative movement between the bicycle and the trailer.

The recommended mechanism is a rubber ball in a steel socket attached to the carrier or the rear wheel stays, but in some cases, the trailer has simply been tied to the carrier.

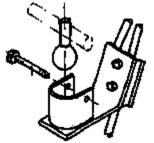


Figure 7: Hitch design. A steel or rubber ball drops into a socket formed from flat bar or cut from a pipe bolted to the carrier or frame of the bicycle

Wheels:

Normal bicycle wheels are suitable only for rather light loads on many roads but are not robust enough for carrying heavy loads or for use on rough tracks.

Strengthened wheels that take standard bicycle tires have been developed for trailers.

References and further reading:

This Howtopedia entry was derived from the Practical Action Technical Brief *Bicycle Trailer*.

To look at the original document follow this link:

http://www.practicalaction.org/?id=technical_briefs_transport

• The Design of Bicycle Trailers Michael Ayre IT Publications 1986

• Low-cost Load-carrying Devices: The Design & Manufacture of Some Basic Means of Transport Ron Dennis and Alan Smith ITDG Publishing 1995

• Puncture Prevention Techniques for Low Cost Vehicles Michael Ayre & Alan Smith

• Cycle Trailers for India. Appropriate Technology Vol. 18 No 2

• *Forum News*. The International Forum for Rural Transport and Development A quarterly newsletter looking at the issues of transport with animal power, bridges, bicycles, gender and transport, financing, engineering, sustainable rural livelihoods, community planning. IFRTD's address is shown below.

Useful contacts

I. T. Transport is a consultancy in transport for rural development.

I.T. Transport Ltd. The Old Power Station Ardington, Nr. Wantage Oxon OX12 8QJ

Ask Duane

United Kingdom Tel: +44 1235 833753 /821366

Fax: +44 1235 833753/821366

Website: http://www.ittransport.co.uk/

The International Forum for Rural Transport and Development is a global network of individuals and representatives from government, academia, multilateral and bilateral donor agencies, consultancies and technical institutions, national and international NGOs and groups of community organizations in 83 countries in Africa, Asia, Europe and North and

South America. IFRTD Secretariat 2 Spitfire Studios 63-71 Collier Street London, N1 9BE United Kingdom Tel: 44 20 7713-6699 Fax: 44 20 7713-8290 Website: http://ifrtd.gn.apc.org/

Community Bike Cart Design http://bikecart.pedalpeople.com/ Plans to build a wood and plywood cart using two bicycle wheels http://www.motherearthnews.com/DIY/1981-07-01/Dime-on-the-Dollar-Bicycle-Trailer.aspx (be sure to click on the photographs to display the illustrations). Slide show of building bicycle cart using pre-drilled angle iron, plywood, bicycle wheels, and found found found material http://www.designcenter.umn.edu/service_engagement/projects/pdfs/YouthFarm.pdf

Internet addresses

World

Bank

http://www.worldbank.org/html/fpd/transport/rural_tr/rts_imt.htm#patterns The DFID transport site is managed by TRL (Transport Research Laboratory). http://www.transport-links.org

http://www.howtopedia.org/en/How_to_make_a_Bicycle_Trailer

DISCLAIMER: This is not legal or medical advice as I am NOT a doctor nor trained in the medical field or an attorney. These are simply things that I have discovered along the way, and that you can talk about with your medical provider or with his/her attorney, I am just a caring person. The information I am presenting is from both personal experience and internet studies and research. I am advocating knowledge, general information, good health, and that should remain a personal preference. Everyone reading this article should research more about this topic first and consider asking their attorney and/or doctor if it's safe to do with your current medications before even thinking of trying it, if the subject is covering health.

This is not any medical advice; it's an opinion of my personal experiences. No medical claims can be made by this article, subject, and/or information, under Federal law. Otherwise the FDA can take care of the ones involved with marketing and distributing said cures all the way to the store if they make drug like claims. Food products are not regulated by the FDA, as of yet, as a cure and/or aid for better health.

This information is solely for informational purposes. It is not intended to provide medical advice. Before engaging in any complementary medical technique, including the use of natural and/or herbal remedies, you should do your own research, and then consult your present physician. If your doctor does not believe in alternative medicines and you would like to give them a try then find a reputable doctor familiar with natural herbal remedies for your needs that can assist you in deciding what treatments might meet your specific needs.

This is not a replacement for medical diagnosis, treatment, and/or professional medical advice. The statements contained on this article have not been reviewed and/or approved by the Food & Drug Administration for their validity. Nothing contained on or in this article is meant to infer and/or state that any products are for the treatment of any disease and/or ailment and/or diagnose, treat, cure, and/or prevent any disease.

This article is for information and education purposes only and/or does not constitute advice. The information in this article strives to provide content that is true and accurate; however I give no guarantee the accuracy of the contents, as some information changes constantly. Always consult your attorney and/or doctor before starting a new diet and/or exercise if you have any known medical conditions and/or diseases.

This has no connection with any Churches and/or Religions, just purely for informational purposes, just information found on the internet, just doing my own research. Some of the above data may be religious in nature. You may find more supporting information or information contrary to the subject or material. This subject or material is just to make you think how you can live or survive in this great world. Much of the data is copied from website with URL address.